ESS Education Software Solutions

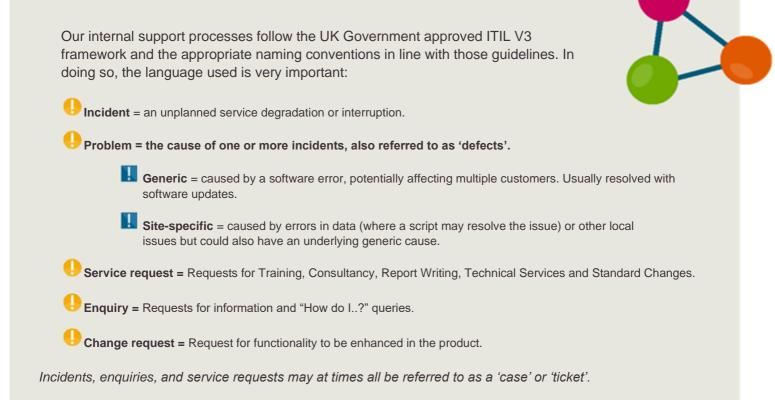
ESS SIMS

Technical Integrator Support Charter

Introduction

As an MIS provider, we understand your time and resources are valuable and it's important that we offer you both efficiency and value. We are also extremely conscious that our services must be courteous, helpful, and professional. This charter (for licensed Integrators) outlines our promise and commitment to you. We constantly evaluate ourselves against this charter and strive for continuous improvement.





How can I contact the Partner Support Team?

Our Customer Support Portal facility is a great way to contact us because it enables us to focus our resources more effectively on investigating customer issues. You may even find a solution immediately without having to log a support case and it can be accessed 24/7. You can also email us at ESS-PartnerSupport@parentpay.com to raise an incident if you have a valid support agreement with us.

Our opening hours are: 08.30 – 17.00 Monday – Friday excluding Bank Holidays

In the event of a **P1 Incident**, we urge customers to contact us by phone in the first instance on 01234 832 186. Please note that this number is for P1 incidents ONLY.

A number of useful tools can be found within the Customer Support Portal, which gives you, as a SIMS Integrator, access to the latest news, resources, discussions and events, and can be accessed by visiting https://www.sims-partners.com/support

Case prioritisation

All case investigation is based on Priority, 1 being the highest and 4 being the lowest. Enquiries and service requests will never be raised above a P3. We use the impact and urgency grid below when setting Priorities.

	Urgency Level		
	Urgency 1 Impacts work that cannot be completed by the integrator and is critically time sensitive.	Urgency 2 Work that cannot be completed by the integrator is not time sensitive but is high in volume.	Urgency 3 Work that cannot be completed by the integrator but is not time sensitive.
Impact 1 A service interruption which has a critical impact on the activities of the integrator, causes significant financial loss and/or disruption to the integrator or results in any material loss or corruption of school data.	Priority 1	Priority 1	Priority 2
Impact 2 A service interruption has occurred which can or could have a major (but not critical) adverse impact on the activities of the integrator and no work around is available.	Priority 1	Priority 2	Priority 3
Impact 3 A service interruption which has a major adverse impact on the activities of the integrator which can be reduced to a moderate adverse impact due to the availability of a work around.	Priority 2	Priority 3	Priority 4
Impact 4 A service interruption which has a minor adverse impact on the provision of the Service to End Users or a flaw which is cosmetic but does not compromise confidence in data.	Priority 3	Priority 4	Priority 4



Priority Examples

Priority Level	Examples
Priority 1 – Blocker	 Failure with the APIs/Business Objects Failure in interfacing because of a change to an API/Business Object Consultant on-site.
Priority 2 – Critical	 The integrator is unable to access a product API but all other areas, such as Attendance are fine Specific business critical times of year such as Exam Results Day or Census Day.
Priority 3 – Major	 An error message appearing on an individual's system but is not preventing the integrator from using the APIs/Business Objects One or more users (not all users) experiencing an issue Performance-based issues with the system.
Priority 4 – Minor	 "How do I…?" Service requests Help with performing tasks within the system or APIs/Business Objects.

How will your issue be resolved?

Incidents

Incident resolution may take different forms e.g., advice, workaround, or upgrade to later version – regardless of whether this version is released yet.

Problems


Problem resolution depends on the nature of the issue and, depending on its priority and/or its status as generic or site-specific, you will see a resolution provided as either a Script, Hotfix, Service Pack or in a Main Release.

Once a resolution has been provided, your case will be set to a status of 'Resolution Offered'. This gives a window of ten working days to get back to us if there is still an issue. After this period, it will become permanently 'Resolved'.

When will your issue be resolved?

We aim to resolve cases according to their priority, usually with the most urgent and impactful cases being addressed first. The following is the Key Performance Indicator we use to target how quickly we aim to resolve an incident.

Priority	4 hrs	8 hrs	2 days	5 days	10 days	12 days	15 days
1	75%	95%	100%				
2	60%	75%	90%	95%	97%	100%	
3	60%	70%	75%	80%	85%	95%	98%
4	60%	70%	75%	80%	85%	87%	90%



What is the process for change request management?

Change requests are reviewed by product managers on a periodic basis and especially at the time of business planning for the following year and before Customer Consultation Groups.

Stage 1 will take on the status of 'published for consultation'. This is then either rejected, a duplicate (or work around) or becomes 'considered for a future release'.

Stage 2 will have the status 'considered for a future release'. This has achieved initial approval, is popular, and is a high enough priority within the resources available to be developed within the next 36 months. Once on a project backlog it moves to the next status of 'planned for a future release'. However, change requests that reach stage 2 may still be rejected for various reasons (example: not enough votes) and not reach stage 3.

Stage 3 will have the status 'planned for a future release'. This will be a change request that is committed to a project to be developed and delivered within the next 12 to 18 months or planned for our next generation of SIMS.

What can you do to support faster resolution?

When contacting the Partner Support team about any issue, be prepared to provide as much information as possible including:

- Who you are
- The school affected
- The specific APIs/Business Objects
- The release version you are on
- What impact this is having on your business in real terms e.g., deadlines
- Environmental issues that may have caused or might affect it e.g., any recent upgrades, other software or hardware changes including network
- A reference number (if calling about an existing matter):
 - As much detail as possible about what you are reporting, including:
 - Error messages (and the steps you take to reach it)
 - Time/date when these errors occur
 - If the issue is replicable
 - Screenshots
 - What environments are affected e.g., Live/ Test/Project/Train.



We will aim to resolve your query immediately, but sometimes a deeper level of investigation is needed. The time required to do this will depend on the complexity of the issue and the factors involved. It may be necessary to ask you a few questions to gather additional information or even to request a copy of the data for further investigation.

Most of the communication you can expect from us will be in the form of updates by email or Customer Support Portal. For P1 incidents, we will call you in the first instance.

We target our initial response to cases based on their priority:

Priority	Response	
1	20 mins	
2	1 hour	
3	8 hours	
4	24 hours	

While your case is being investigated, you can expect contact every five working days, with higher frequency on priority 1 incidents. However, if your case is escalated as a 'problem', you will usually only be further updated when:

- Your issue is going to be reviewed
- Your issue is accepted as a defect
- If a developer requires some further information from you.

How can I send data to ESS SIMS?

To assist in the analysis and resolution of issues logged with our teams, we may require a copy of an affected school's database. The accepted method is our SFTP service which provides a secure and efficient means of safely sending your data to our support teams. If school data is required, the school must log a case with our service desk via their support unit.




How will my data be used?

To achieve the fastest resolution possible, we may need you to supply or give controlled access to your data for investigation by a trusted Support Partner outside of the <u>EEA</u>. This will be via an approval process in each instance._ESS SIMS adheres to the <u>2018 Data Protection Act</u> and will only release your data to these partners upon your approval.

What staff security measures are in place?

Our policy is to acquire enhanced disclosure checks via the Disclosure and Barring Service for all staff who are working in a restricted role, i.e., one where they will potentially come into contact with children and young people on a regular basis. ESS SIMS holds ISO 27001 certification, and all staff are required to take part in and complete annual training and an assessment on Information Security Awareness.



What should I do if I want to give feedback?

If you are happy or unhappy with the service that you have received, please tell us. It helps us to identify both good and bad practice and, where positive, encourages our staff in providing a world-class service.

Should you wish to escalate any issue relating to the service that you receive, you can contact the Customer Care Team at **SimsFeedback@parentpay.com**

Alternatively, you can contact the SIMS Service Desk Management Team using the below details:

Name	Position	E-mail
James Bruce	Partner Support Team Manager	James.Bruce@parentpay.com
Kam Bains	Partner Integration Manager	Kam.Bains@parentpay.com
Darren Pepper	Group Head of Partnerships	Darren.Pepper@parentpay.com